## Organising Analytics For Future Introduction

Mr Andy Ta – Head (Insights) (andy.ta@mohh.com.sg)









- Transforming Care Delivery What IT can do
- Building up Analytics Capabilities
- Summary and Moving Forward

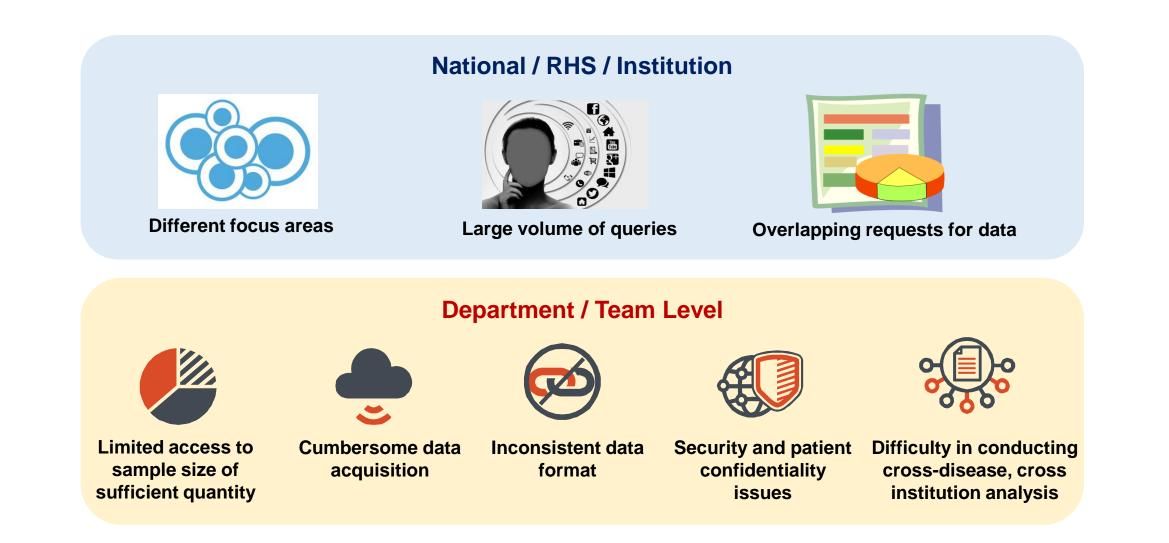
# Transforming Care Delivery, IT need to support the following four (4) key functions:



#### **Population Health Management**

Advanced health information capabilities to aggregate, risk stratify and manage the population	Stratify & Identify Stratify to obtain the cohort of population and identify the individual that needs the appropriate service at the right time	Collaborate & Manage Collaborate among care providers in providing health services and preventive measures to manage the individual	Functional and clinical integration to deliver coordinated care for chronic conditions and preventive care
The uses of data aggregation and analytics to design and monitor the effectiveness of treatments and interventions tailored to individual health profiles	Measure & Plan Measure performance of delivery of health services and programmes so as to refine the planning and improve the execution	<b>Engage &amp; Enable</b> Engage and Enable population to manage their own and their dependents' health	Tools and digital channels to engage and enable patients and caregivers

### **Challenges of Healthcare Analytics Landscape**

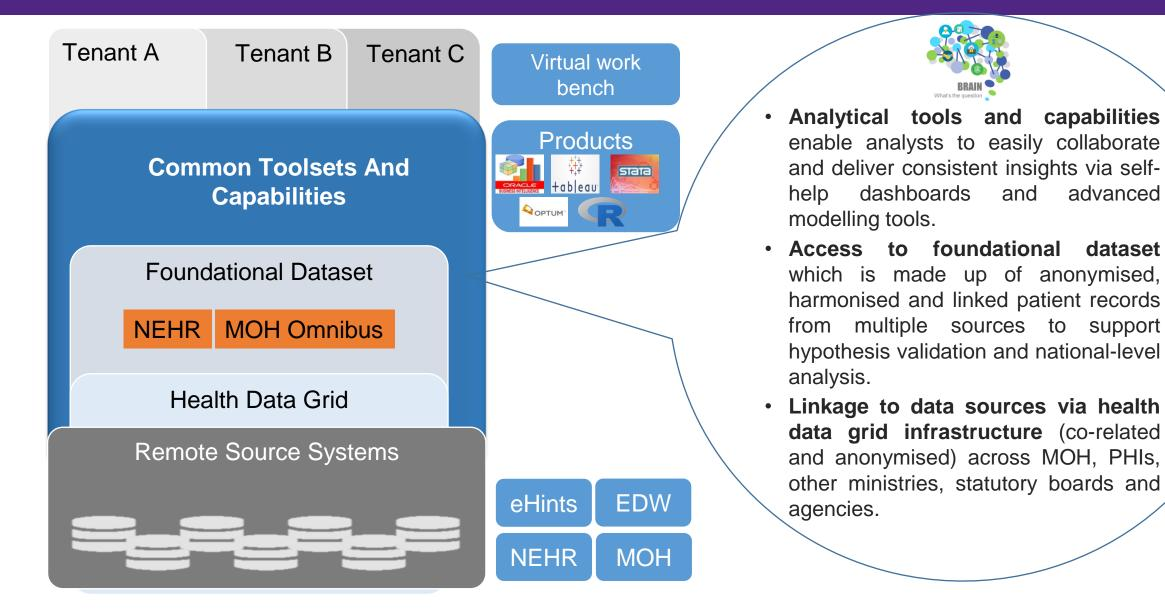


**MOH** HOLDINGS

### **BRAIN - Business Research Analytics Insights Network**

The National Data Analytics Foundational Platform running on H-cloud will be continuously improved to meet the needs for healthcare analytics





### **Current Use Cases Enabled by BRAIN**



Engaging Stakeholders c National Priorities and Programmes

on

Research and Clinical Quality Improvement

#### #1 – RHS Dashboard

- Support the planning of RHS services for population within the geographical region, leveraging Foundational Dataset
- Enable self-serviced exploratory work prior to full scale analysis
- Audience
  - RHS Planning Teams
  - MOH

#### #3 – SingCLOUD Study

- Investigate the long term clinical outcomes, quality of care and overall medical cost of care in patients with suspected or proven coronary artery disease (CAD) or congestive heart failure (CAF) admitted to restructured hospitals
- Audience
  - Clinical researchers from NHCS, NUHS, SHGP, SGH, CGH, KTPH, NTFGH, TTSH, NHGP
  - MOH

#### #2 - Diabetes Dashboard

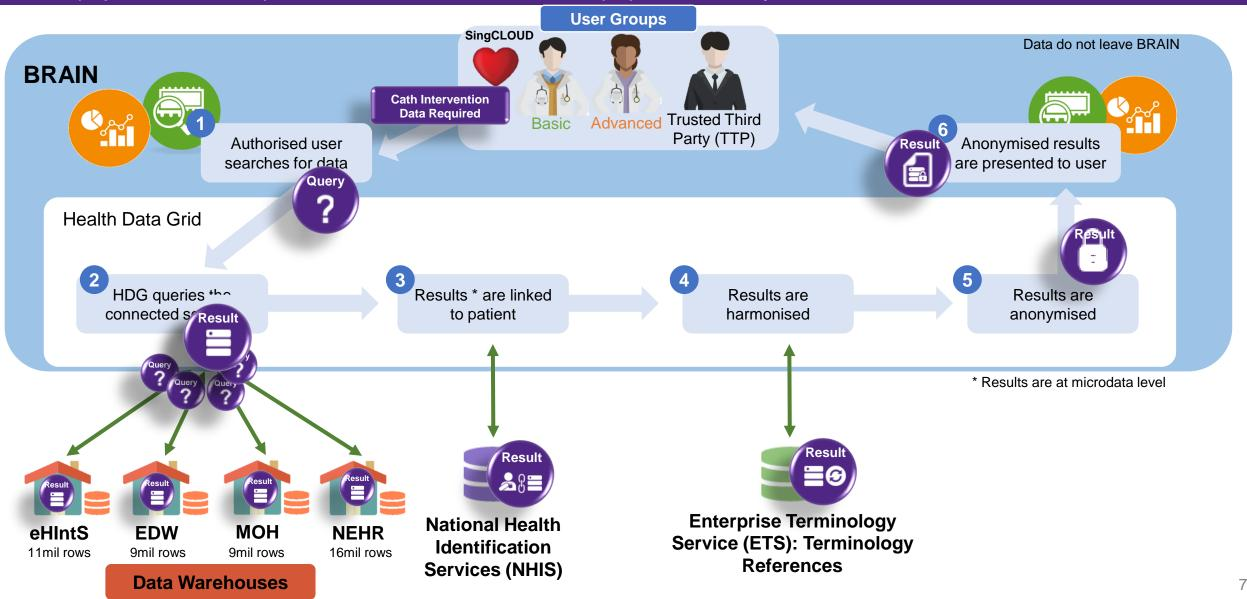
- Facilitate sharing of clinical information to improve diagnosis, treatment and safety for good diabetes prevention and care
- Provide periodic analytics on care delivery, outcomes and cost to streamline processes
- Audience
  - Diabetes Registry Workgroup
  - MOH

#### #4 – Diabetes Registry

- Support diabetes care and research, via linkage of diabetes-related databases across PHIs and development of common data glossary for diabetes
- Facilitate collaboration between MOH and PHIs to define questions/topics for analysis to be performed
- Audience
  - Diabetes Registry Workgroup
  - MOH

### **How BRAIN Works**

Feedback from Prof Yeo Khung Keong (Principal Investigator): "The biggest value is having access to national level data via proper infrastructure and platform for data sharing, with security and privacy issues addressed. As data volume is HUGE, project should seek improvement via automation in further data preparation for analysis."



### **Key Strengths**





#### Secure

- Data remains within BRAIN environment
- Data is anonymised with linkages preserved
- Data resides with the sources



#### **Scalable Multi-Tenancy Platform**

- Easily onboard new projects and/or new use cases
- Add on new data sources and new data types



### **Direct "On the Fly" Query to Data Sources**

- BRAIN provides a semantically unified view on an abstract data model that is linked directly to actual data sources
- Data returned by queries is directly from source systems; Data is always current



### **Cost Effective**

- Enables latent use of available data across healthcare ecosystem repeatedly
- No need to replicate data staging areas



### **Best of Breed Multi-Product Solution**

• Provides flexibility to swap for better products in the still fast evolving analytics products market while allowing healthcare to learn the fundamentals of a data federation

### **Risk Assessment Outcome – Low Risk**



- Feedback from IDA ARIES\*: Assessment after attacks using US HIPAA Safe Harbour = low risk, Record Linkage (Brute Force) = low risk.
  - Compliant to HIPAA Safe Harbor Privacy Rules
  - Record Linkage Attack Model:
    - Two types of risk are considered: Re-ID and sensitive value disclosure.
    - Proper assumption of the attacker's knowledge is important for Re-ID risk assessment.
    - Due to the small size (< 3k), the UAT data contain mostly unique records, leading to high risk in the worst case assumption (insider attack model).
    - However, risk of re-id is rather low if applied on relaxed condition (i.e whole nation population, entire study cohort as attack base).

\*Assessing The Risk Of Re Identification System (ARIES): IDA capability to help data owners assess the risks of re-identification within their datasets and recommend the suitable anonymisation and mitigating measures accordingly – see annex for details HIPAA Safe Harbour: Set of rules set out as part of The Health Insurance Portability and Accountability Act of 1996 to de-identify patient data





- National level effort to enable public healthcare institutions with analytics.
- Tenant-based, scalable and secure national/ common analytics platform to support new analytics initiatives and collaborations.
- Next steps:
  - Organise analytics across public healthcare to maximise support for policy/ programme planning and population health analytics.
  - Work with MOH and public healthcare institutions to deploy analytics solutions centrally to answer key questions.
  - Continue to improve and evolve analytics platform to bring in more technologies and capabilities to support population health.

### **Thank You!**

